

A1 North Atlantic Shuttle Service(NAS)

As of April 2025

| | | | | (days) |
|---------------|---------------------------|-----------|-----------|------------|
| 201 | Position | POD | | |
| POL | Position | Baltimore | Brunswick | Charleston |
| Sailing Frequ | Sailing Frequency / Month | | 4/MTH | 4/MTH |
| Europe | Weekly | 9-15 | 11-17 | 13-19 |

| ATU | 4/64TU | A // ATU |
|-------|-------------|-----------|
| haven | Bremerhaven | Zeebrugge |
| DD | | |
| | | (days) |

| Sailing Frequency / Month | | 4/MTH | 4/MTH | 4/MTH | 4/MTH |
|---------------------------|--------|-------|-------|-------|-------|
| US East Coast | Weekly | 9-15 | 11-17 | 13-19 | 15-21 |

Cup

*Approximate transit times / vessel position. Load and discharge port rotation subject to change.

Southampton

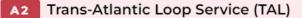
Open to discuss and study for any additional port calls.

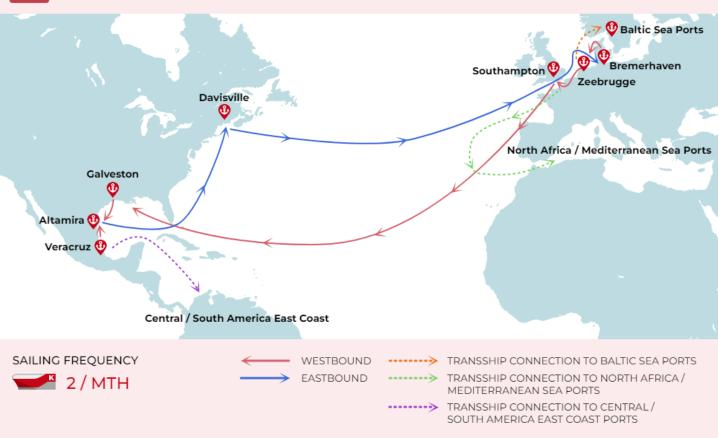
Position

*Roundtrip service.

POL

*Good feeder connection to North European destinations.





A2 Trans-Atlantic Loop Service (TAL)

As of April 2025

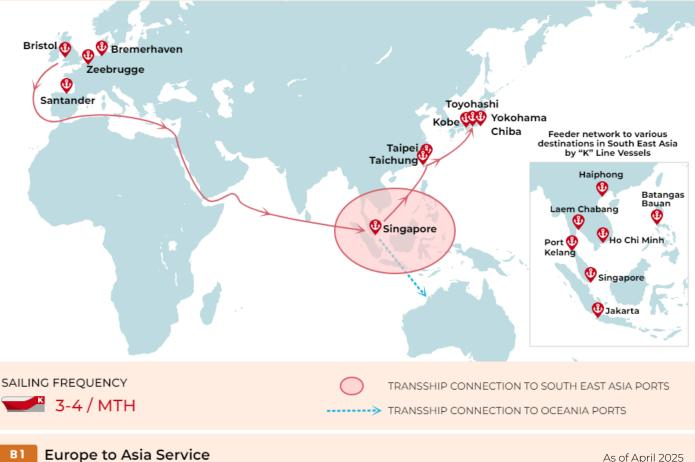
| | | | | (days) | | |
|---------------|--------------------------------|-------------|----------------------|----------|--|--|
| | Position | POD | | | | |
| POL | Position | Galveston | Veracruz | Altamira | | |
| Sailing Frequ | Sailing Frequency / Month | | 2/МТН 2/МТН | | | |
| Europe | 5th of Month 20th of Month | 15-17 18-20 | | 21-23 | | |
| | | | (days) | | | |
| | P-dit | | POD | | | |
| POL | Position | Davisville | North European Ports | | | |
| Sailing Frequ | Sailing Frequency / Month | | 2/МТН 2/МТН | | | |
| Mexico | 10th of Month 25th of Month | 9-15 | 13-19 | | | |

*Approximate transit times / vessel position. Load and discharge port rotation subject to change.

Open to discuss and study for any additional port calls.

*Direct and Stable Service from Europe to US Gulf and Mexico.

*Direct Service from North America to North Africa / Mediterranean area.



As of April 2025

(days)

| | Position | POD | | | | |
|---------------|---------------------------|-----------|---------|----------|----------------|--|
| POL | | Singapore | Таіреі | Taichung | Japanese Ports | |
| Sailing Frequ | Sailing Frequency / Month | | 3-4/MTH | 2-3/MTH | 3-4/MTH | |
| Europe | 3-4/MTH | 28-36 | 33-39 | 34-40 | 37-42 | |

*Approximate transit times / vessel position. Load and discharge port rotation subject to change.

Open to discuss and study for any additional port calls.

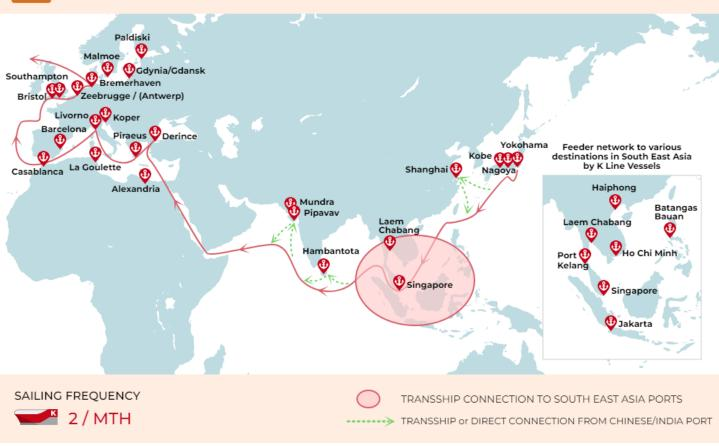
*Stable and Frequent Service to Japanese ports.

B1

*High frequent feeder connection at Singapore to various destination in South East Asia and Australia.

*We provide service with the following TT temporarily due to routing via the Cape of Good Hope.

*T/T of Singapore/Taipei/Taichung/Japanese Ports are extended +4~8 days from above T/T due to via Cape of Good Hope.



B2 Asia to Europe Service

As of April 2025

| | | | | | | (days) | |
|---------------|---------------------------|-----------|---------|---------|---------|-------------------------|--|
| POD | | | | | D | | |
| POL | Position | Singapore | Derince | Piraeus | Livorno | North Europian Ports | |
| Sailing Frequ | iency / Month | 2/MTH | 2/MTH | 2/MTH | 2/MTH | 2/MTH | |
| Japan | Mid/ End of Month | 10-20 | 30-45 | 30-40 | 40-50 | 40-50 | |
| | | | | | | (days | |
| | | | | | | | |
| POL | Position | Singapore | Derince | Piraeus | Livorno | North Europian Ports | |
| Sailing Frequ | Sailing Frequency / Month | | 2/MTH | 2/MTH | 2/MTH | 2/MTH | |
| Shanghai | Beg/ Mid of Month | 7-17 | 27-42 | 27-37 | 37-47 | 37-47 | |

*Approximate transit times / vessel position. Load and discharge port rotation subject to change.

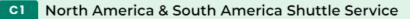
Open to discuss and study for any additional port calls.

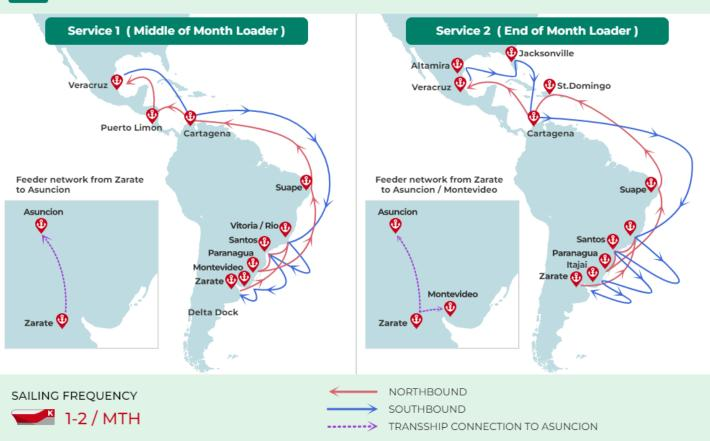
*Feeder access from South East Asian countries at Singapore.

*Short Sea connection to all over European and Mediterranean.

*We provide service with the following TT temporarily due to routing via the Cape of Good Hope.

*T/T of Derince/Piraeus/Livorno/North European ports are extended +12~17 days from above T/T due to via Cape of Good Hope.





c1 North America & South America Shuttle Service

As of April 2025

(days)

(days)

| | B 1 1 | POD | | | | |
|---------------|----------------------|-----------|---------|--------|--------|--|
| POL | Position | Cartagena | Vitoria | Santos | Zarate | |
| Sailing Frequ | ency / Month | 2/MTH | 1/MTH | 2/MTH | 2/MTH | |
| Mexico | Beg/ Mid of Month | 9-20 | 20-30 | 25-34 | 29-40 | |

| POL | B achtan | POD | | | | |
|---------------|---------------------------|-----------|-------------|----------|--------------|--|
| | Position | Cartagena | St. Domingo | Veracruz | Jacksonville | |
| Sailing Frequ | Sailing Frequency / Month | | 1/MTH | 2/MTH | 1/MTH | |
| Brazil | Mid/ End of Month | 13-14 | 20-30 | 20-30 | 26-30 | |

*Approximate transit times / vessel position. Load and discharge port rotation subject to change.

Open to discuss and study for any additional port calls.

*Stable Service with 5 dedicate vessels between North America and South America.

*2 sailings per month service to main Brazillian and Argentina ports.



C2 Mercosul Service

As of April 2025

| | | | | | (days) | | |
|--|---------------------------|----------------------------|--------|---------|--------|--|--|
| | POL | Position | POD | | | | |
| | | | Santos | Vitoria | Suape | | |
| | Sailing Frequency / Month | | 3/MTH | 2/MTH | 3/MTH | | |
| | Zarate | 5th/10th/ 25th of Month | 6-8 | 2-3 | 4-5 | | |

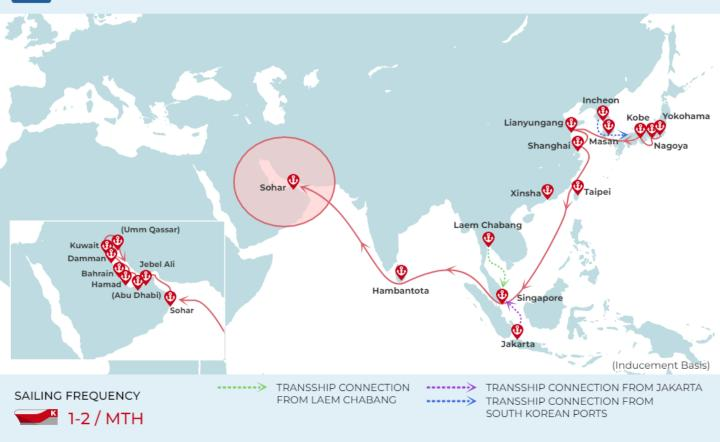
*Approximate transit times / vessel position. Load and discharge port rotation subject to change.

Open to discuss and study for any additional port calls.

*Stable Service with 5 dedicate vessels between North America and South America.

*3 sailings per month service between Brazil and Argentina





D1 Asia to Middle East Service

As of April 2025

| | | | | (days) | | |
|---------------------------|----------------------|--------|-----------|-----------|--|--|
| POL | | | POD | | | |
| | Position | Taipei | Singapore | GCC Ports | | |
| Sailing Frequency / Month | | 1/MTH | 2/MTH | 2/MTH | | |
| Japanese Ports | Mid/ End of Month | 5-10 | 10-15 | 20-30 | | |
| | | | | (days) | | |


| | | POD | | | |
|---------------|---------------------------|-----------|-----------|--|--|
| POL | Position | Singapore | GCC Ports | | |
| Sailing Frequ | Sailing Frequency / Month | | 2/MTH | | |
| Shanghai | Mid/ End of Month | 7-12 | 15-25 | | |

*Approximate transit times / vessel position. Load and discharge port rotation subject to change. Open to discuss and study for any additional port calls.

*Good frequency from Far East Asia and South East Asia to GCC countries.

*Full coverage of GCC ports.

*Good feeder connection from South East Asia at Singapore by our own feeder service.





D2 Persian Gulf Indian Ocean cross(X) Africa Service(PIXA)

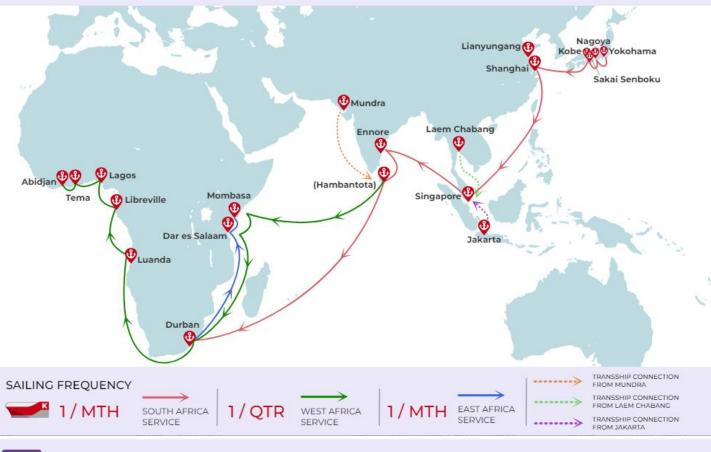
As of April 2025

| | | | | | | (days) |
|----------------|---------------------------|----------------|-----|----------------|----------------|--------|
| POL | Position | | F | POD | | |
| POL | Position | Singapore | GCC | ports | Durban | |
| Sailing Frequ | uency / Month | 1/MTH | 1/1 | NTH | 1/MTH | |
| Shanghai | 10th-20th of Month | 7 | 2 | 20 | 35-40 | |
| | | | F | POD | | |
| POL | Position | Durban | | | Port Elizabeth | |
| Sailing Frequ | Sailing Frequency / Month | | | | 1/MTH | |
| Mundra | 5th-10th of Month | 19 | | 22 | | |
| POL | Position | POD | | | | |
| POL | Position | Durban | | Port Elizabeth | | |
| Sailing Freq | uency / Month | 1/MTH | | | 1/MTH | |
| Ennore | 10th-15th of Month | 12 | | | 15 | |
| | - 111 | | F | POD | | |
| POL | Position | Singapore Taij | | ipei | Toyohashi | |
| Sailing Freq | uency / Month | 1/MTH | 1/1 | MTH | 1/MTH | |
| Port Elizabeth | 25th-30th of Month | 15 | 2 | 20 | 25 | |

*Approximate transit times / vessel position. Load and discharge port rotation subject to change.

Open to discuss and study for any additional port calls.

*Express Service "China to PG","India to S.Africa" and "S.Africa to Asia"





As of April 2025

(days)

| | | | | | | | | | | | (days) |
|---------------------------|-----------------|-----------|------------------------|---------|------------------|--------|--------|------------|-------|-------|---------|
| POL Position | | | | | | POD | | | | | |
| | | Singapore | Ennore /Ha mbantota | Mombasa | Dar es Sallam | Durban | Luanda | Libreville | Lagos | Tema | Abidjan |
| Sailing Frequency / Month | | 1/MTH | 1/MTH | | | 1/MTH | | | | | |
| Sailing Freque | ency / Quarter | | | 2/QTR | 2/QTR | | 1/QTR | 1/QTR | 1/QTR | 1/QTR | 1/QTR |
| Japanese Ports | End of Month | 10-15 | 15-20 | 30-37 | 30-37 | 25-35 | 45-60 | 45-60 | 45-60 | 45-60 | 45-60 |

| | | | POD | | | | | | | | |
|-----------------------------|-----------------|-----------|------------------------|---------|------------------|--------|--------|------------|-------|-------|---------|
| POL Position | | Singapore | Ennore /Ha mbantota | Mombasa | Dar es Sallam | Durban | Luanda | Libreville | Lagos | Tema | Abidjan |
| Sailing Frequency / Month | | 1/MTH | 1/MTH | | | 1/MTH | | | | | |
| Sailing Frequency / Quarter | | | | 2/QTR | 2/QTR | | 3/QTR | 3/QTR | 3/QTR | 3/QTR | 3/QTR |
| Shanghai | End of Month | 7-12 | 15-20 | 27-34 | 27-34 | 28-32 | 45-60 | 45-60 | 45-60 | 45-60 | 45-60 |

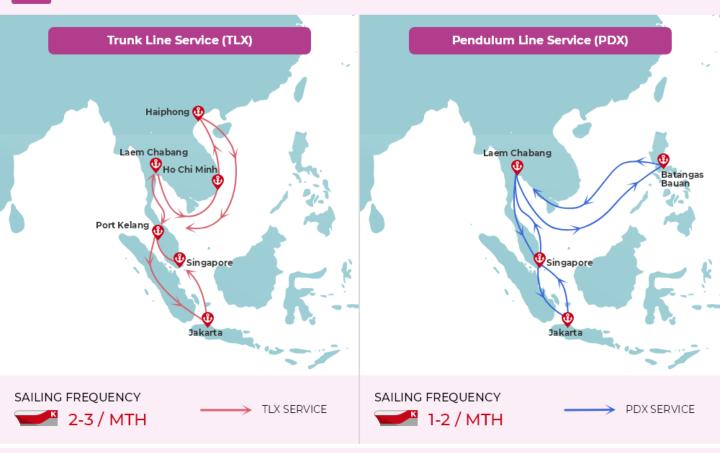
*Approximate transit times / vessel position. Load and discharge port rotation subject to change.

Open to discuss and study for any additional port calls.

*1 sailing per month service for South Africa & 2 sailings per quarter for East Africa destinations.

*Quartely service for West African destinations.

*Good connection Inter Asia to mother vessel at Singapore.



Inter South East Asia Service F1

As of April 2025

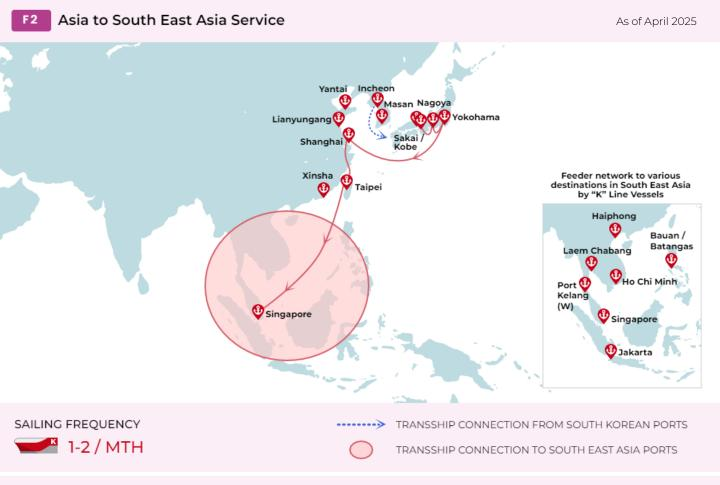
| | | | | | | | | (days) | | |
|------------------|---------------------------|--------------------|-----------|-----------|-----------|-------------|------------|---------------------------------------|--|--|
| | POL | Position | POD | | | | | | | |
| | POL | Position | Singapo | ore | Port H | Port Kelang | | Jakarta | | |
| | Sailing Frequ | ency / Month | 2/MTF | ł | 2/N | / TH | | 2/MTH | | |
| Trunk Line | Laem Chabang | Bi-Weely | 2 | | 3 | 3-5 | | 6- | | |
| Service | | | | | P | DD | | i i i i i i i i i i i i i i i i i i i | | |
| | POL | Position | Singapore | Port Kela | ng Laem C | habang | Ho Chi Min | h Hai Phong | | |
| | Sailing Frequency / Month | | 2/MTH | 2/MTH | 2/MTH 2/N | | 2/MTH | 2/MTH | | |
| | Jakarta | Bi-Weely | 2 | 4-5 | 7 | -8 | 11-12 | 14-15 | | |
| | | | | | | | | | | |
| | POL | Position | POD | | | | | | | |
| | FOL | Posicion | Bauan | | | Batangas | | | | |
| | Sailing Frequ | ency / Month | 2/MTH | | | | 2/MTH | | | |
| Pendulum Line | Laem Chabang | Bi-Weely | | 4-11 | | 5-12 | | | | |
| Service | 201 | B = 211 = 1 | | | P | DD | | | | |
| | POL | Position | Singapore | Laen | n Chabang | В | auan | Batanagas | | |
| | Sailing Frequ | ency / Month | 2/MTH | | 2/MTH | 2, | /MTH | 2/MTH | | |
| | Jakarta | Bi-Weely | 2 | | 4-5 | 8 | 3-16 | 9-17 | | |

*Approximate transit times / vessel position. Load and discharge port rotation subject to change. Open to discuss and study for any additional port calls. *TLX : 2 to 3 sailings per month service with fixed date call to each port.

*TLX Rotation : Laem Chabang +Singapore+Port Kelang+Jakarta+Singapore+Port Kelang+Laem Chabang+

Ho Chi Minh Haiphong +Laem Chabang *PDX : 1 to 2 sailings per month service with fixed date call to each port.

*PDX Rotation : Jakarta +Singapore +Laem Chabang+Bauar +Batangas *Transship connection from / to Singapore or Laem Chabang to PDX service. *The terminal at Singapore is operated by "K" Line family company. *Distribution service route for shipment from South East Asia ports to other region and vice versa.



F2 Asia to South East Asia Service

(days) POD POL Position Taipei Singapore Sailing Frequency / Month 1/MTH 2/MTH Mid/ Japanese Ports 5-10 10-15 End of Month (days) POD POL Position Singapore Sailing Frequency / Month 2/MTH Shanghai End of Month 7-12

As of April 2025

*Approximate transit times / vessel position. Load and discharge port rotation subject to change. Open to discuss and study for any additional port calls.

*Smooth feeder connection from Singapore to other South East Asian countries.



G1 Asia to East Australia Service

As of April 2025

(days)

| DOL | Position | POD | | | | | | |
|----------------|---------------------------|------------|----------|-------------|-----------|----------|--|--|
| POL | | Townsville | Brisbane | Port Kembla | Melbourne | Adelaide | | |
| Sailing Frequ | Sailing Frequency / Month | | 4/MTH | 4/MTH | 4/MTH | 4/MTH | | |
| Japanese Ports | Weekly | 13-16 | 15-18 | 17-20 | 20-23 | 22-25 | | |

(days)

| | | PÓD | | | | |
|----------------|--------------|-----------|--------|--|--|--|
| POL | Position | Fremantle | Darwin | | | |
| Sailing Frequ | ency / Month | 1/MTH* | 1/MTH* | | | |
| Japanese Ports | End of Month | 17-20 | 23-26 | | | |

*Approximate transit times / vessel position. Load and discharge port rotation subject to change.

Open to discuss and study for any additional port calls.

*High Frequent Service from Japanese ports to East Australia.

*Stable Alliance service from Japan to West Australia. "K" Line's frequency is 3 sailings per 5 months.



G2 Asia to West Australia Service

As of April 2025

(days)

| POL | Position | POD | | | | | | |
|----------------|---------------------------|------------|----------|-------------|-----------|----------|--|--|
| | | Townsville | Brisbane | Port Kembla | Melbourne | Adelaide | | |
| Sailing Frequ | Sailing Frequency / Month | | 4/MTH | 4/MTH | 4/MTH | 4/MTH | | |
| Japanese Ports | Weekly | 13-16 | 15-18 | 17-20 | 20-23 | 22-25 | | |

(days)

| | | POD | | | | |
|----------------|--------------|-----------|--------|--|--|--|
| POL | Position | Fremantle | Darwin | | | |
| Sailing Frequ | ency / Month | 1/MTH* | 1/MTH* | | | |
| Japanese Ports | End of Month | 17-20 | 23-26 | | | |

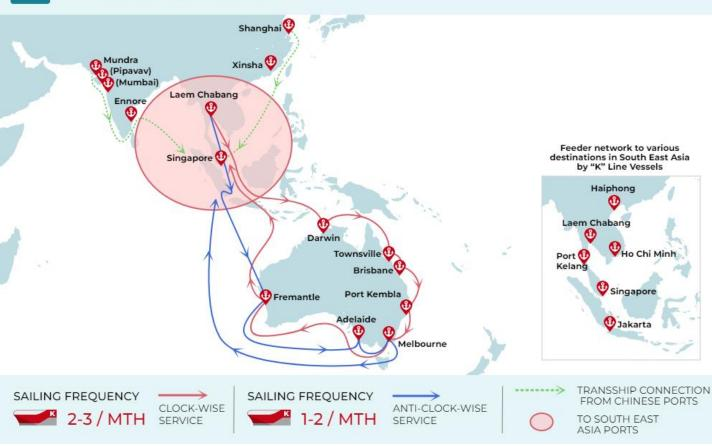
*Approximate transit times / vessel position. Load and discharge port rotation subject to change.

Open to discuss and study for any additional port calls.

*High Frequent Service from Japanese ports to East Australia.

*Stable Alliance service from Japan to West Australia. "K" Line's frequency is 3 sailings per 5 months.





G3 Thai-Australia Clock-wise Service

As of April 2025

(dovc)

| | | - ** | POD | | | | | | |
|---------|---------------------------|----------|--------|------------|----------|-------------|-----------|-----------|--|
| POL | | Position | Darwin | Townsville | Brisbane | Port Kembla | Melbourne | Fremantle | |
| Saili | Sailing Frequency / Month | | 1/MTH | 1/MTH | 4/MTH | 4/MTH | 4/MTH | 1/MTH | |
| Laem Cl | habang | Weekly | 7-9 | 10-12 | 12-14 | 14-16 | 18-20 | 24-26 | |

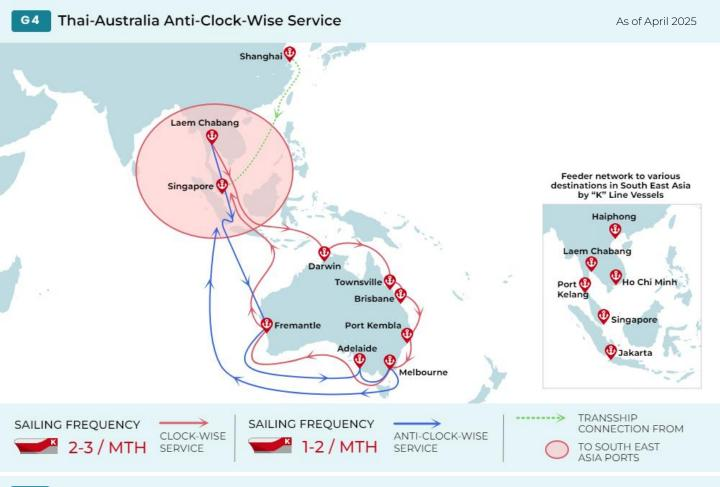
| | | | | (uays) | | | |
|---------------|---------------------------|-----------|-------------|-----------|--|--|--|
| | | POD | | | | | |
| POL | Position | Fremantle | Adelaide | Merbourne | | | |
| Sailing Frequ | Sailing Frequency / Month | | 2/MTH 2/MTH | | | | |
| Laem Chabang | Laem Chabang Bi-Weekly | | 13-15 | 15-17 | | | |

*Approximate transit times / vessel position. Load and discharge port rotation subject to change.

Open to discuss and study for any additional port calls.

*High Frequent Service from Thailand to Australia.

*T/T is based on the basic setup and is subject to change depending on the duration of the shipment.



G4 Thai-Australia Anti-Clock-Wise Service

As of April 2025

| | | | | | | | (days) | |
|---------------------------|----------|--------|------------|----------|-------------|-----------|-----------|--|
| | Position | POD | | | | | | |
| POL | | Darwin | Townsville | Brisbane | Port Kembla | Melbourne | Fremantle | |
| Sailing Frequency / Month | | 1/MTH | 1/MTH | 4/MTH | 4/MTH | 4/MTH | 1/MTH | |
| Laem Chabang | Weekly | 7-9 | 10-12 | 12-14 | 14-16 | 18-20 | 24-26 | |

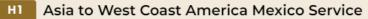
| | | | | (days) | | | | |
|---------------|---------------------------|-----------|----------|-----------|--|--|--|--|
| | B 11 ¹ | POD | | | | | | |
| POL | Position | Fremantle | Adelaide | Merbourne | | | | |
| Sailing Frequ | Sailing Frequency / Month | | 2/MTH | 2/MTH | | | | |
| Laem Chabang | Bi-Weekly | 9-11 | 13-15 | 15-17 | | | | |

*Approximate transit times / vessel position. Load and discharge port rotation subject to change.

Open to discuss and study for any additional port calls.

*High Frequent Service from Thailand to Australia.

*Recent ports congestion in Australia may effect to transit time delay appox. 1 week.





H1 Asia to West Coast America Mexico Service

As of April 2025

| | | | | | (days) | | |
|-----------------------------|---------------------------|-----------------|-----------------|-----------|--------------|-----------------|--|
| POL | Position | | | | | | |
| POL | Position | Lazaro Cardenas | Mazatlan | San Diego | Long Beach | | |
| Sailing Freque | Sailing Frequency / Month | | 1/MTH | 1/MTH | 1/MTH | | |
| Shanghai/ Japanese Ports | | | 22-27 | 27-32 | 27-32 | | |
| 501 | B111 | | PC | סכ | | | |
| POL | Position | Honolulu | Lazaro Cardenas | Mazatlan | San Diego | Long Beach | |
| Sailing Frequ | Sailing Frequency / Month | | 1/MTH | 1/MTH | 1/MTH | 1/MTH | |
| Japanese Ports | End of Month | 10-15 | 20-25 | 22-27 | 27-32 | 27-32 | |
| POL | Position | POD | | | | | |
| POL | | Hueneme | Benicia | Portland | Grays Harbor | New Westminster | |
| Sailing Freque | ency / Month | 2/MTH | 2/MTH | 2/MTH | 2/MTH | 1/MTH | |
| Korean/ Chinese Ports | Beg/ Mid of Month | 17-22 | 20-25 | 23-28 | 23-28 | 25-30 | |
| | Position | PC | | | | | |
| POL | | Lazaro Cardenas | Mazatlan | | | | |
| Sailing Frequency / Month | | 1/MTH | 1/MTH | | | | |
| Chinese Ports | End of Month | 20-25 | 20-25 | | | | |

*Approximate transit times / vessel position. Load and discharge port rotation subject to change. Open to discuss and study for any additional port calls.



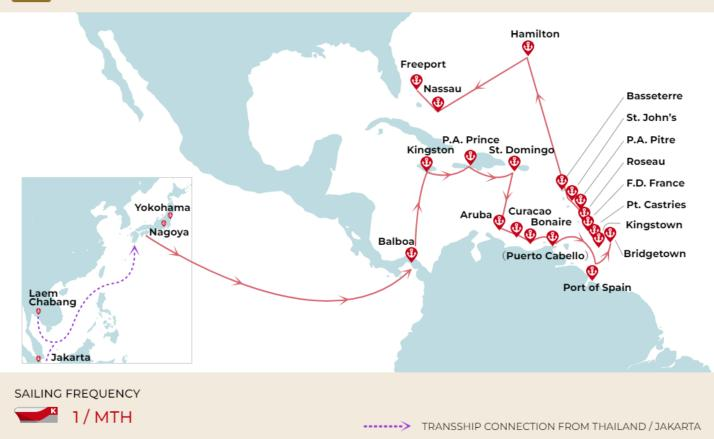
H2 Mexico to West Coast America / Hawaii Service

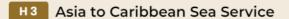
As of April 2025

(days)

| 501 | B estitien | POD | | | | | | |
|--------------------|--------------------------------------|------------|-------------|---------|----------|--|--|--|
| POL | Position | Long Beach | Los Angeles | Benicia | Honolulu | | | |
| Sailing Fre | equency / Month | 2-3/MTH | 2-3/MTH | 2/MTH | 2/MTH | | | |
| Lazaro Cardenas | Beg/Mid of Month Mid/End of Month | 5-12 | 6-13 | 8-15 | 15-22 | | | |

*Approximate transit times / vessel position. Load and discharge port rotation subject to change. Open to discuss and study for any additional port calls.





As of April 2025

(days)

| | | | | | | | POD | | | | | |
|---------------------------|-----------------|--------|----------|-------------------|------------------|-------|---------|---------|------------|------------------|------------|-----------|
| POL Position | | Balboa | Kingston | Port au Prince | Santo Domingo | Aruba | Curacao | Bonaire | PT Cabello | Port of Spain | Bridgetown | Kingstown |
| Sailing Frequency / Month | | 1/MTH | 1/MTH | 1/MTH | 1/MTH | 1/MTH | 1/MTH | 1/MTH | 1/MTH | 1/MTH | 1/MTH | 1/MTH |
| Japanese Ports | End of Month | 23 | 25 | 26 | 28 | 30 | 31 | 32 | 33 | 35 | 36 | 38 |

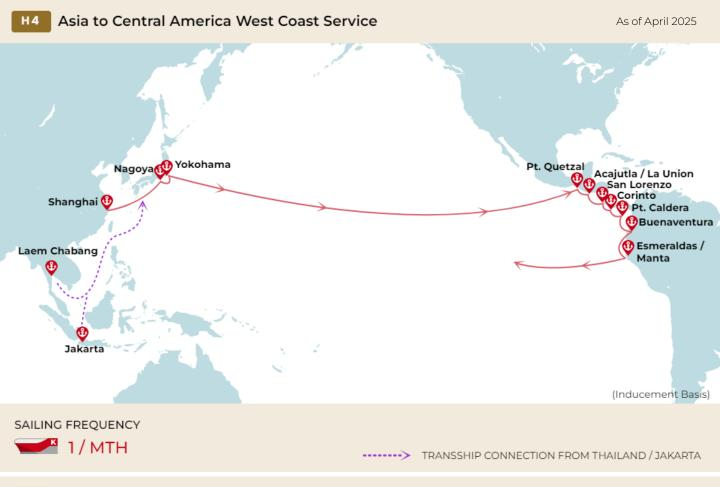
| | POD | | | | | | | | |
|----------|-------------------|--------|-------------------|-----------|------------|----------|--------|----------|--|
| Castries | Fort de France | Roseau | Pointe a Pitre | St John's | Basseterre | Hamilton | Nassau | Freeport | |
| 1/MTH | 1/MTH | 1/MTH | 1/MTH | 1/MTH | 1/MTH | 1/MTH | 1/MTH | 1/MTH | |
| 39 | 40 | 41 | 42 | 43 | 44 | 48 | 51 | 52 | |

*Approximate transit times / vessel position. Load and discharge port rotation subject to change.

Open to discuss and study for any additional port calls.

*Vessel will call all Caribbean ports at once by 1 sailing with relatively longer Transit Time.

*Service might be back to normal 2 sailing per month service once market recovery.



H4 Asia to Central America West Coast Service

As of April 2025

| | | | | | | | | (days) | |
|-------------------|---------------------------|-------------------|------------------------|-------------|---------|-------------------|--------------|-----------------------|--|
| | | POD | | | | | | | |
| POL | Position | Puerto Quetzal | Acajutla / La Union | San Lorenzo | Corinto | Puerto Caldera | Buenaventura | Esmeraldas / Manta | |
| Sailing Frequ | Sailing Frequency / Month | | 1/MTH | 1/MTH | 1/MTH | 1/MTH | 1/MTH | 1/MTH | |
| Japanese Ports | End of Month | 21 | 22 | 23 | 24 | 28 | 29 | 30 | |

*Approximate transit times / vessel position. Load and discharge port rotation subject to change.

Open to discuss and study for any additional port calls.

*High Frequent Service from Thailand to Australia.

H5 Asia to South America West Coast Service



SAILING FREQUENCY

📕 2/MTH

-----> TRANSSHIP CONNECTION FROM THAILAND / JAKARTA

H5 Asia to South America West Coast Service

As of April 2025

| | | | | (days) | | | | |
|----------------|---------------------------|--------|---------|-------------|--|--|--|--|
| | Btit | POD | | | | | | |
| POL | Position | Callao | Iquique | San Antonio | | | | |
| Sailing Frequ | Sailing Frequency / Month | | 2/MTH | 2/MTH | | | | |
| Japanese Ports | Mid/ End of month | 25 | 28 | 31 | | | | |

*Approximate transit times / vessel position. Load and discharge port rotation subject to change.

Open to discuss and study for any additional port calls.

*Express Service to Southern Latin American Ports from Japan.

*Direct call to Chinese ports on even month.